


Step By Step

Open your app store => Search for and install the Google Maps (app)

*This example image is from an iPhone



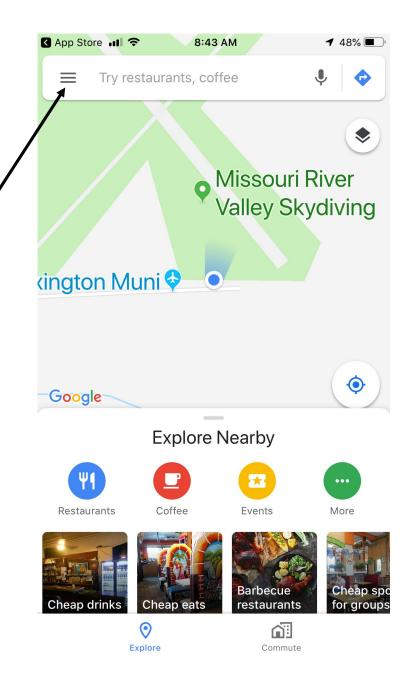


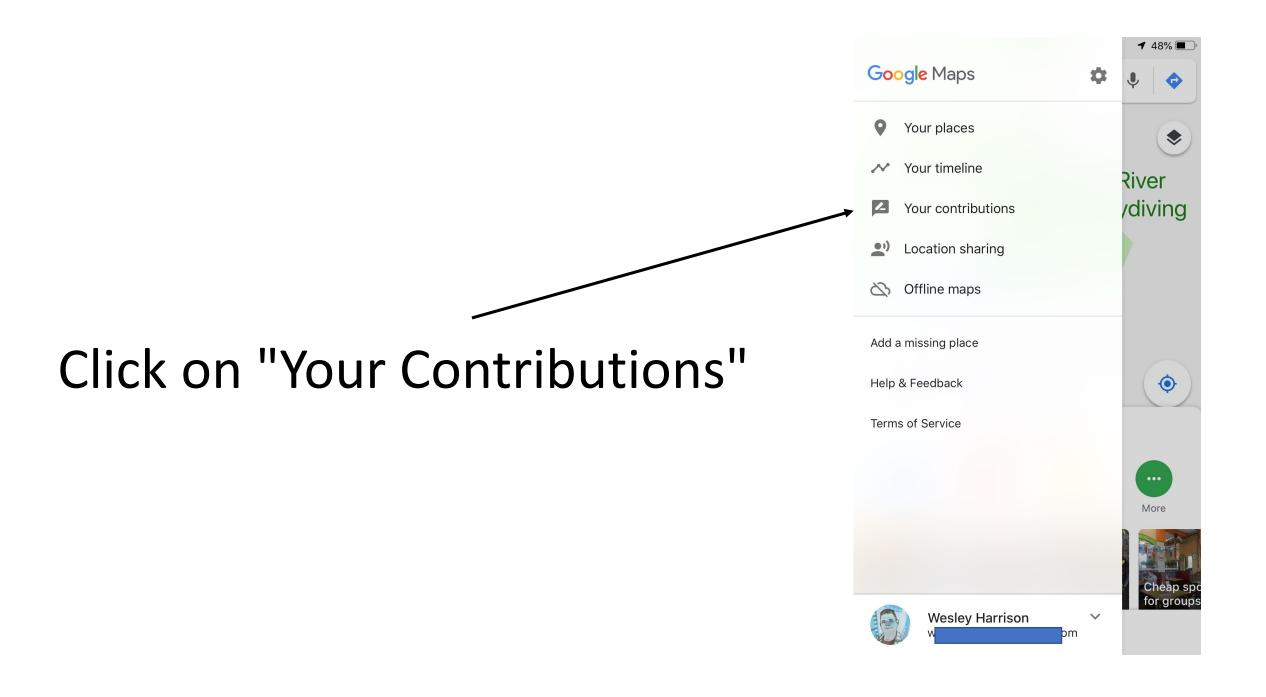
A THE BASICS



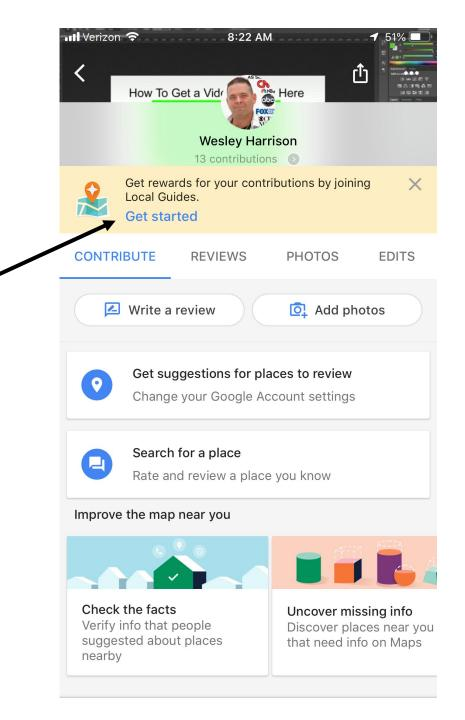


In the top upper left hand corner click on the hamburger menu (the 3 lines)





Click the Get rewards for your contributions by joining Local Guides => Get Started.



NOTE: Sign up/in using YOUR PERSONAL Gmail Account (not your business Gmail account). The Google Local Guides program

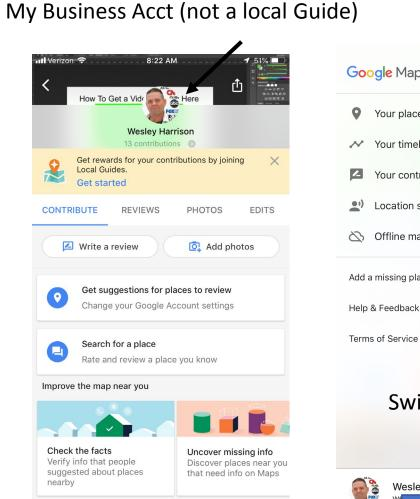
is not for "business accounts." It's for you personally (as a business owner) and is why you'll need to use your personal

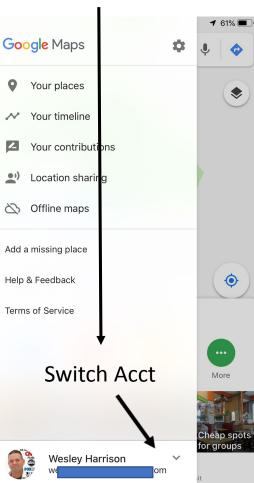
Gmail account

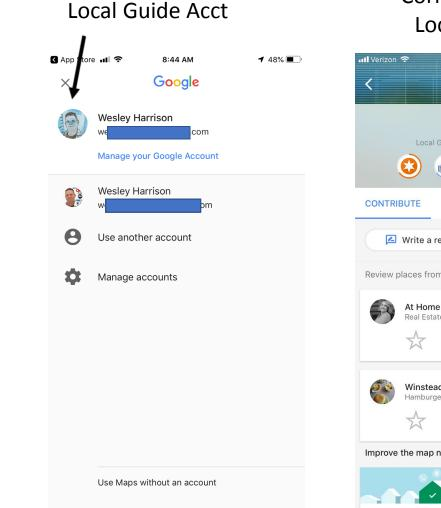
(Check which account you are logged into on your phone if you have several - there will be an option to switch accounts).

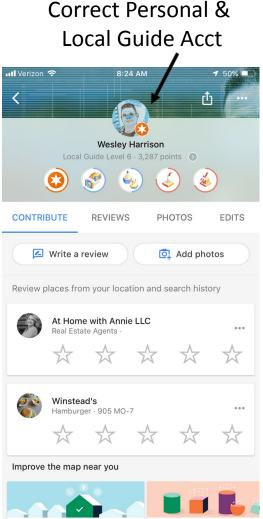
➔ Examples on next slide ←

Identifying the correct account overview

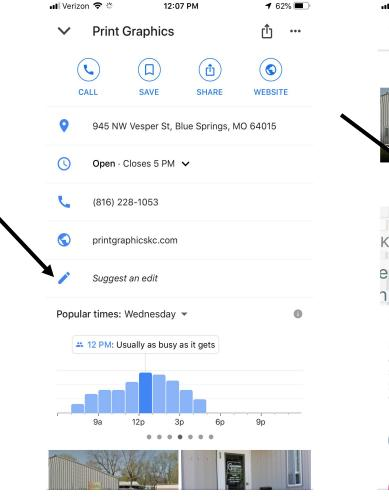


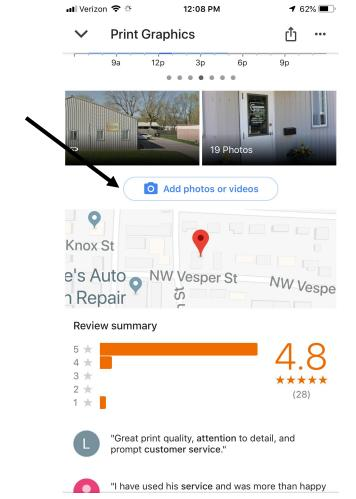


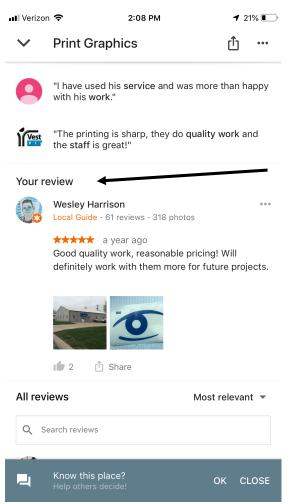




Start contributing to the community around your place of business on a Regular and Consistent Basis with real, useful, relevant information about them and what services/products they provide to the community and Give Them Honest Reviews of Your Experience.







Most Important Of All: Report Review

•II Verizon	•	12:08 PM	7 61	%
\sim	Print Graphi	cs	Û	
	****** a year ago Kyle Caswell at Print Graphics has an outstanding business. His local shop has all the features you need to print anything you need. He does his work in a timely manner and gets it done when h Image: Like Image			
0	Jason Scarborou 1 review	ugh		
	 ★★★★★ 9 months ago Buyer beware. Even though their are two sets of eyes checking the work, only yours matter. I caught a mistake while they were working on a project for me and watched them make the corr tike ¹ Share 			
	MORE REVIEWS			
People also search for				
tated view			(aun Itali
Å	Report review			
×	Cancel			

As a local Guide, when you flag a review as "inappropriate" or there is something malicious about it, you'll get a "higher priority" than other non-local guides reporting it.

Opens Review Options (seen at bottom)

TIP: Once you hit level 4, You'll Notice Magic Starts to Happen With **Your New Google Super Powers**

Resources:

- Short Cut/Cheat Sheet: Where the magic happens (level 4 and above): <u>https://support.google.com/local-guides/answer/6225851?hl=en&ref_topic=6225845</u>
- General Program Overview:
 <u>https://maps.google.com/localguides/howto</u>
- Rules of the Local Guide Community: <u>https://support.google.com/local-guides/answer/2519605?hl=en</u>
- Where it's very powerful: As a Local Guide, your suggestions are treated differently. For example if you see a review violating the guidelines, when you flag it, it gets attention. <u>https://support.google.com/contributionpolicy/answer/7445749?hl=en&re</u>
 - <u>f topic=7422769</u>